

26th February 2024

Dear Parent/Carer

Year 8 Progress Evening - Thursday 7th March- Appointment Booking

We are very proud of our Year 8s and the heart and tenacity they have shown during a challenging but exciting year at Hartshill Academy. To support their continued progress we are inviting you to attend our Year 8 Progress Evening on Thursday 7th March 2024

This is a very important event and allows you to hear directly from the teachers, about the progress your child is making, and to understand their areas for further development.

Please visit https://hartshill.schoolcloud.co.uk/ to book your online appointment. There is a guide to booking appointments on SchoolCloud at the end of this letter.

The booking system for making appointments will be open from 8:00am on Thursday 29th February and will close at 9.00pm on Wednesday 6th March. Should you wish to make any changes after this date please contact the school office.

If you have any queries or need any support please do not hesitate to email Mrs Corcoran the Year 9 Pastoral Leader Miranda.Corcoran@Hartshillacademy.org.uk

Yours sincerely

Sizi St.

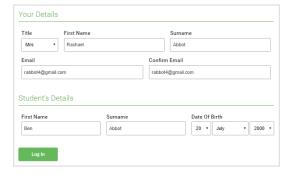
Suzi Shepherd

Vice Principal



Parents' Guide for Booking Appointments

Browse to https://hartshill.schoolcloud.co.uk/



Step 1: Login

Fill out the details on the page then click the *Log In* button.

A confirmation of your appointments will be sent to the email address you provide.



Step 2: Select Parents' Evening

Click on the date you wish to book.

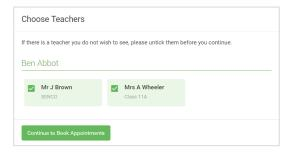
Unable to make all of the dates listed? Click I'm unable to attend.



Step 3: Select Booking Mode

Choose *Automatic* if you'd like the system to suggest the shortest possible appointment schedule based on the times you're available to attend. To pick the times to book with each teacher, choose *Manual*. Then press *Next*.

We recommend choosing the automatic booking mode when browsing on a mobile device.



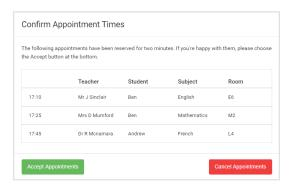
Step 4: Choose Teachers

If you chose the automatic booking mode, drag the sliders at the top of the screen to indicate the earliest and latest you can attend.

Select the teachers you'd like to book appointments with. A green tick indicates they're selected. To de-select, click on their name.

Hartshill Academy





Step 5a (Automatic): Book Appointments

If you chose the automatic booking mode, you'll see provisional appointments which are held for 2 minutes. To keep them, choose Accept at the bottom left.

If it wasn't possible to book every selected teacher during the times you are able to attend, you can either adjust the teachers you wish to meet with and try again, or switch to manual booking mode (Step 5b).



Step 5b (Manual): Book Appointments

Click any of the green cells to make an appointment. Blue cells signify where you already have an appointment. Grey cells are unavailable.

To change an appointment, delete the original by hovering over the blue box and clicking *Delete*. Then choose an alternate time.

Once you're finished booking all appointments, at the top of the page in the alert box, press *click here* to finish the booking process.



Step 6: Finished

All your bookings now appear on the My Bookings page. An email confirmation has been sent and you can also print appointments by pressing *Print*. Click *Subscribe to Calendar* to add these and any future bookings to your calendar.

To change your appointments, click on *Amend Bookings*.



Hartshill Academy